

DunhamTrimmer's Global Biocontrol Market Merger & Acquisition Overview



DunhamTrimmer LLC

"The Premier Biological Industries Strategic Business Consulting & Market Research Firm"



© 2019 DunhamTrimmer LLC

BIOLOGICAL PRODUCTS

CROP IMPROVEMENT PRODUCTS **BIOLOGICAL CONTROL PRODUCTS BIOFERTILIZERS¹ BIOSTIMULANTS²** MACROORGANISMS⁴ **BIOPESTICIDES³** STIMULATE NATURAL NUTRIENT UPTAKE **BIOCHEMICALS⁵** MICROBIALS PROCESSES **ENHANCERS** AMINO ORGANIC N FIXING K MOBILIZERS ACIDS PLANT & SEAWEED P.O. SOLUBILIZER OTHERS MICROBIALS EXTRACTS



 Microbials used to enhance plant nutrient uptake from soil
 Nitrogen fixing bacteria make up largest group
 Others include mobilizers of specific nutrients (zinc, sulfur) and mycorrhizal fungi
 Biofertilizers regulated under country/state fertilizer regulated under country/state fertilizer regulated 2 Biostimulants are products which mitigate abiotic stress, enhance crop quality and increase nutrient assimilation

Seaweed Extracts make up the largest segment in this group
Microbials, primarily bacteria, often used as seed or soil treatment
Organic acids are mainly hunic and fulvic acids used as soil amendments
Definition and regulation of biostimulants is under development in many parts of the world, though, in most cases today they are regulated under country/state fertilizer requiration

³ Biopesticides are derived from natural materials, such as plants, bacteria and certain minerals. Biopesticides target specific pests and are inherently less toxic than synthetic pesticides.

6 Bacteria: Fungi: Virus: Protozoan: Organic Acids Yeasts Plant Extracts Bacteria, followed make up the by Fungi make up largest segment the largest groups in this group commercially (>90%) Semiochemicals Microbials are the largest market of (pheromones) has the largest actual biopesticides. number of products • Biggest challenges Largest challenge for microbials are for Plant Extracts is formulation related manufacturing and to: 1) Shelf-life: consistent quality 2) Stability; in the active 3) Performance enhancement ingredient(s)

4 Insects; Mites; Nematodes • Insects followed by mites makeup the largest groups

 Unique in that the live organism in the form of eggs, larvae, pupae or adult is used.


 Most important challenge for Macros is logistics—shipping live organisms that have to have special care to survive

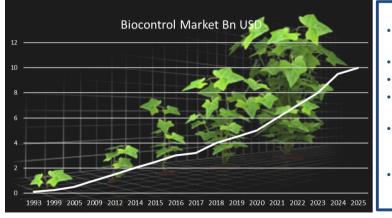
• Normally not classified as a Biopesticide—only as Biological Control Products





Accelerating Growth > Global Biocontrol





- DunhamTrimmer started tracking the Global Biocontrol marketing in the early 1990's.
- At that time in the 90's it took 8-9 years to double the market
- In the 00's it reached the point to double only took 4-6 years.
- Since 2005 the global biocontrol market has been doubling consistently every 4-5 years.
- As demonstrated by the graph to the left the growth rate(steepness of the curve) has been accelerating or holding steady for the past 20 years.
- DunhamTrimmer does not see the growth rate decreasing until around 2024, the last years of this report's timeframe.



January 2019

Regional >Global Biocontrol Market

2018 Regional Key Stats



Regional CAGR





Biological Control—Sustainable Growth Globally—16.4%-16.5% (cagr)

- ✓ USA/Canada is the largest region and is projected to maintain that position until 2022, when Europe is projected to surpass the USA/Canada region in sales value.
- ✓ Europe has had a very challenging regulatory environment and DunhamTrimmer believes this has stifled growth in Europe, however we expect the regulatory environment to greatly improve during the projected timeframe.
- ✓ LatAm is by far projected to have the highest CAGR during the forecasted timeframe. This is mainly to the expected entrance of biocontrol into row crops and cereals in Brazil.
- ✓ Asia-Pac is the most difficult region to project accurately due to the diversity of the counties, regulatory regulations, government policies and how biocontrol is defined. However, DunhamTrimmer expects the present growth to continue and likely increase in the 2020's, but not to the degree as in LatAm.



Biocontrol M&A

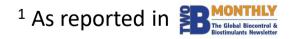


DunhamTrimmer®

Over the last 7 years, the Biological Products sector has seen¹:

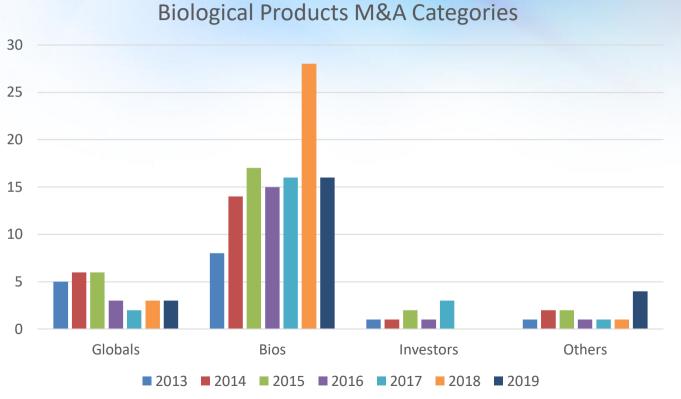
- 169 mergers, acquisitions and joint venture agreements
- 112 distribution and market access agreements
- 67 R&D and manufacturing agreements

Since 2013, on average, a new biological products M&A or JV agreement is announced nearly every 2 weeks!



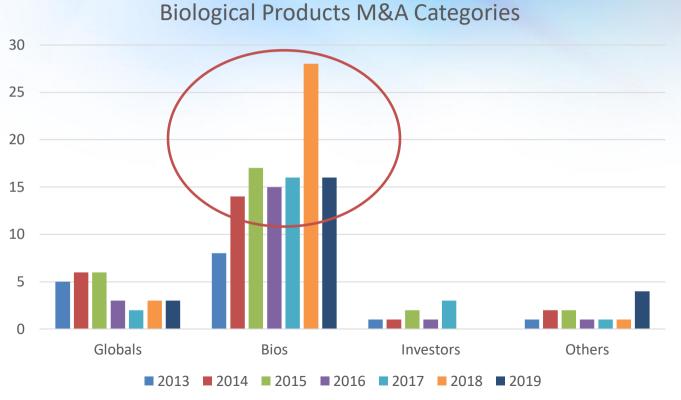


Who is involved in M&A?



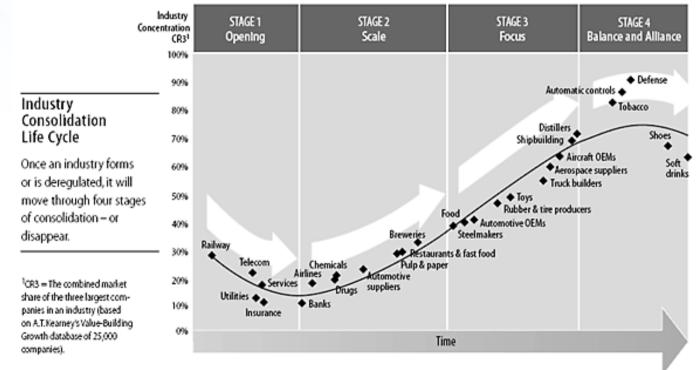


Who is involved in M&A?





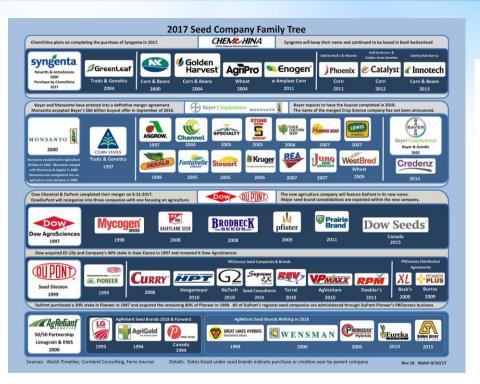
Consolidation Curve



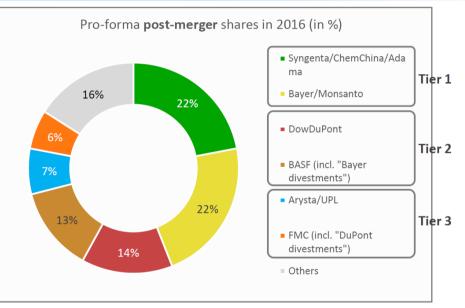
Source: Harvard Business Review, December 2002



Consolidation – other markets



Consolidation in Crop Protection Market



Source: Kleffmann Group

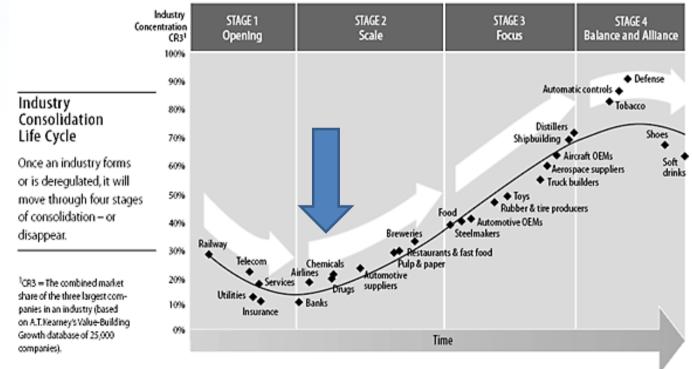


Fragmentation in biocontrol

- Comparing biocontrol to other ag input industries:
 - Crop protection 4 companies hold ~70% of revenue
 - Seed industry 4 companies dominate the industry
- In comparison, biocontrol:
 - 100's of companies participate in global market
 - New companies are continuing to enter the industry
 - In excess of 30 companies to reach 60% of revenue



Consolidation Curve



Source: Harvard Business Review, December 2002



For global companies:

- Participation in fast growing market segment
- Integration of bio into portfolio to meet consumer demands
- Use strong market access fills major need for bio companies

For bio companies (and investment partners):

- Added technology and product types increases addressable market
- Broader product portfolio more attractive to distribution
- Expanded geographic presence
- Increasing footprint boosts cash flow and resources for reinvestment



What is future for M&A?

- DunhamTrimmer believes continued consolidation will occur in sector
- Majority of deals will be between companies already present in the sector as companies seek to build "critical mass"
 - Fill gaps in their portfolio
 - Expand presence into new geographies
 - Add new technology or product types to increase their market
 - Partnering with investors for strategic acquisitions
- Global companies will continue to participate, but they will be selective in their investments
- Possible new entrants driving consolidation may come from other industries
 - Precision ag companies
 - Data companies looking to enter ag space
 - Biostimulant companies



Biocontrol M&A Summary

- Biocontrol industry is in early growth stage
- A large number of companies are competing aggressively to build scale and establish strong position in market
- Consolidation activity has been extremely high in last 6 years
- This pace will continue until clear market leaders emerge and begin to capture dominant market share
- M&A activity between companies already present in sector is signal the market is beginning to mature
- However, much more consolidation must occur before the biocontrol segment enters Stage 3 and dominant market leaders emerge who begin to focus on expanding existing market share versus growth by acquisition





DunhamTrimmer*

Biocontrol Global Market Research Report

The comprehensive biocontrol market overview from DunhamTrimmer, the leading experts in biologicals, is now available to all stakeholders.

Order your copy now at orders@dunhamtrimmer.com.



DunhamTrimmer LLC 11523 Palmbrush Trail, Suite 301 Lakewood Ranch, FL 34202 USA Mobile: +1-608-628-2654 www.DunhamTrimmer.com

Thank You



May 2019